Share India Commodity Daily





COMMODITY	CLOSING PRICE	% Change
GOLD	50248	+0.60%
SILVER	60926	+0.99%
COPPER	760.05	+0.94%
CRUDE OIL	8873	+4.12%
NICKEL	2120	-2.09%
ALUMINIUM	237.40	+1.05%

	CURRENT PRICE	% Change
USD/INR	77.8110	+0.05%
GOLD/USD	1826	+0.55%
SILVER/USD	21.610	-0.06%
CRUDE OIL WTI	114.02	+0.29%
CRUDE OIL BRENT	114.16	+0.24%

GOLD
S1: - 49781
S2: - 49314
R1: - 50506
R2: - 50764

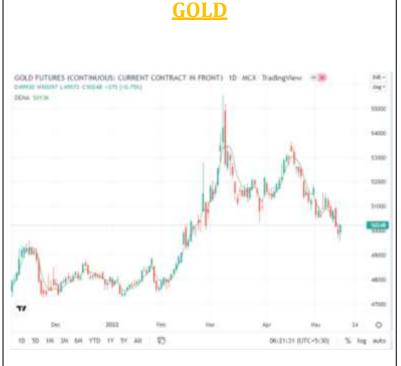
SILVER
S1: -59818
S2: -58709
R1: -61517
R2: -62107

COPPER	
S1: - 753	
S2: - 746	
R1: - 764	
R2: - 769	

CRUDE OIL
S1: - 8540
S2: - 8207
R1:- 9060
R2: - 9247

NICKEL
S1: -2120
S2: - 2120
R1: - 2120
R2: - 2120

ALUMINIUM
S1: - 236
S2: - 234
R1: - 239
R2: - 240



SILVER



The **Gold** closed at Rs. 50248 on 16-May-2022. It made high Rs. 50297 and low Rs. 49572. The 25 days exponential moving average (DEMA) of stock on daily chart iscurrently at Rs. 50136.

The **Silver** closed at Rs. 60926 on 16-May-2022. It made high Rs. 60999 and low Rs. 59300. The 25 days exponential moving average (DEMA) of stock on daily chart is currently at Rs. 59599.

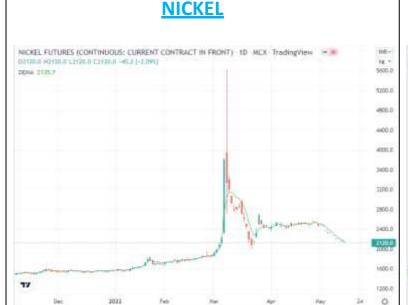
COPPER COPPER FUTURES (CONTINUOUS: CURRENT CONTRACT IN FRONT) 1D INCX Trading/New IN SEC. IN S

CRUDE OIL

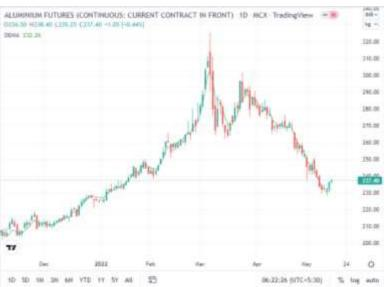


The **Copper** closed at Rs. 760.05 on 16-May-2022. It made high Rs. 761.5 and low Rs. 750.25. The 25 days exponential moving average (DEMA) of stock on daily chart is currently at Rs. 749.51.

The **Crude Oil** closed at Rs. 8873 on 16-May-2022. It made high Rs. 8914 and low Rs. 8394. The 25 days exponential moving average (DEMA) of stock on daily chart is currently at Rs. 8511.



ALUMINIUM



The **Nickel** closed at Rs. 2120 on 16-May-2022. It made high Rs. 2120 and low Rs. 2120. The 25 days exponential moving average (DEMA) of stock on daily chart is currently at Rs. 2135.

The **Aluminum** closed at Rs. 237.40 on 16-May-2022. It made high Rs. 238.40 and low Rs. 235.25. The 25 days exponential moving average (DEMA) of stock on daily chart is currentlyat Rs. 232.36

QUERIES & FEEDBACK

VP - Head Research - Dr. Ravi Singh

Mob: +919810313561

Email ID: ravi.singh@shareindia.com

Disclosure

We, research team at Share India Securities Ltd. (SISL), authors and the names subscribed to this report, hereby certify that all of the views expressed in this research report accurately reflect our views about the subject issuer(s) or securities. SISL has no material adverse disciplinary history as on the date of publication of this report. We also certify that no part of our compensation was, is, or will be directly or indirectly related to the specific recommendation(s) or view(s) in this report.

We state that Research Analyst or his/her relative or SISL may have any financial interest in the subject company. Also Research Analyst or his relative or SISL or its Associate may have beneficial ownership of 1% or more in the subject company at the end of the month immediately preceding the date of publication of the Research Report.

Further, Research Analyst or his relative or SISL or its associate a) does not have any material conflict of interest at the time of publication of the research report; b) has not managed or co-managed public offering of securities for the subject company in the past twelve months; c) has not received any compensation for investment banking or merchant banking or brokerage services or for any other product/s or service/s or for any other reason whatsoever from the subject company in the past twelve months; d)has not received any compensation or other benefits from the subject company or third party in connection with the research report; e) has not served as an officer, director or employee of the subject company; and f) has not been engaged in market making activity for the subject company.

SISL is a SEBI Registered Research Analyst having registration no. INH100005011.

Disclaimer

This report has been prepared by SISL and is meant for sole use by the recipient and not for circulation. The information and opinions contained herein have been compiled or arrived at, based upon information obtained in good faith from sources believed to be reliable.

Such information has not been independently verified and no guaranty, representation of warranty, express or implied, is made as to its accuracy, completeness or correctness. All such information and opinions are subject to change without notice.

This document is for information purposes only. Descriptions of any company or companies or their securities mentioned herein are not intended to be complete and this document is not, and should not be construed as an offer or solicitation of an offer, to buy or sell any securities or other financial instruments.

This report is not directed to, or intended for display, downloading, printing, reproducing or for distribution to or use by, any person or entity who is a citizen or resident or located in any locality, state, country or other jurisdiction where such distribution, publication, reproduction, availability or use would be contrary to law or regulation or what would subject SISL or its affiliates to any registration or licensing requirement within such jurisdiction.

If this report is inadvertently send or has reached any individual in such country, especially, USA, the same may be ignored and brought to the attention of the sender. This document may not be reproduced, distributed or published for any purposes without prior written approval of SISL.

Foreign currencies denominated securities, wherever mentioned, are subject to exchange rate fluctuations, which could have an adverse effect on their value or price, or the income derived from them. In addition, investors in securities such as ADRs, the values of which are influenced by foreign currencies effectively assume currency risk.

It should not be considered to be taken as an offer to sell or a solicitation to buy any security. SISL may from time to time solicit from, or perform broking, or other services for, any company mentioned in this mail and/or its attachments.

SISL and its affiliated company(les), their directors and employees may; (a) from time to time, have a long or short position in, and buy or sell the securities of the company(les) mentioned herein or (b) be engaged in any other transaction involving such securities and earn brokerage or other compensation or act as a market maker in the financial instruments of the company (les) discussed herein or act as an advisor or lender/borrower to such company(les) or may have any other potential conflict of interests with respect to any recommendation and other interests of the company (les) and such actions and other interests of the company (les) or may have any other potential conflict of interests with respect to any recommendation and other interests of the company (les) and company (les) or may have any other potential conflict of interests with respect to any recommendation and other interests.

SISL, its directors, analysts or employees do not take any responsibility, financial or otherwise, of the losses or the damages sustained due to the investments made or any action taken on basis of this report, including but not restricted to, fluctuation in the prices of shares and bonds, changes in the currency rates, diminution in the NAVs, reduction in the dividend or income, etc.

SISL and other group companies, its directors, associates, employees may have various positions in any of the stocks, securities and financial instruments dealt in the report, or may make sell or purchase or other deals in these securities from time to time or may deal in other securities of the companies / organizations described in this report.

SISL is a Member of National Stock Exchange of India Limited (NCEX), BSE Ltd (Bombay Stock Exchange), Multi Commodity Exchange of India Limited (MCX), National Commodity and Derivatives Exchange Limited (NCDEX), Indian Commodity Exchange Limited (ICEX) and has Depository Participant affiliation with Central Depositories Services (India) Limited (CDSL). It is a SEBI registered Portfolio Manager and SEBI registered Research Analyst [SEBI Reg. No. INB/F/E 231079832, INB/F/E 011079838, IN-DP-32-2015, AMFI Reg. No. ARN: 78041, SEBI Research Analyst Reg. No.: INH100005011, CIN - L67120GJ1994PLC115132]